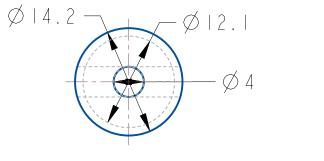
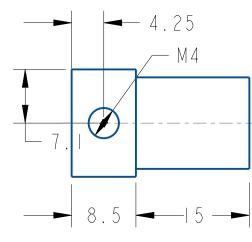
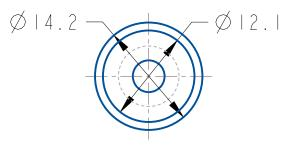
		YMECH 4MM COUPLING 3MM PLASTIC OMNI WH
NOTE - DEPENDING ON THE MANUFACTURER GIVEN DIMENSIONS MAY VARY IN THE RANGE OF $\pm 5\%$	PART NO	ROBU.IN
	SCALE I:I	DATE -
	ALL DIMENS	IONS ARE IN MM







IC OMNI WHEEL

