

Kamoer Fluid Tech(Shanghai) Co., Ltd.

Version: A/1

Product name	Micro peristaltic pump
Product model	KPK400
Execution date	2023.09.12
Company name	Kamoer Fluid Tech (Shanghai) Co.,Ltd.



Model: KPK400

File No.: CPBZ-KPK400-01

Version No.: A1

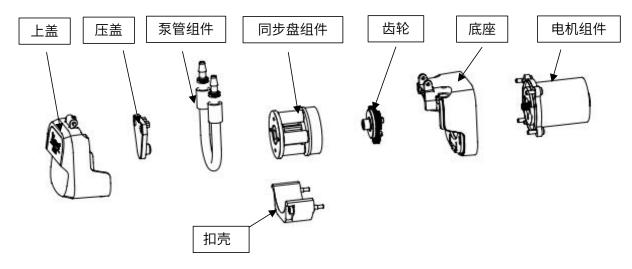
Effective Date: 2023-09-12

A. Product Overview

Product physical picture



Product assembly drawing



Model explanation 3.

KPK400	SV	3	В	40	null
model	motor model	rotor	tube type	Pipe number	Installation method

Add.: Block 4, No.79 Xiangjing Road, Songjiang District, Shanghai





File No.: CPBZ-KPK400-01

Version No.: A1

Effective Date: 2023-09-12

3.1 Motor model



SW 12V DC brushed SV 24V DC brushed



12B 12V DC brushless 24B 24V DC brushless



Model: KPK400

ST 24V stepper motor

3.2 Rotor

3 rotors

3.3 Tube type

B: BPT pump tube

3.4 Tube number

40#: 4.0mmx7.2mm 25 #: 4.8mmx8.0mm

3.5 Installation method

Empty: standard installation

3.6 Product material

Pump head model	Upper cover	Base	Gear	Sync disk	Rotor
KPK400	PC	PA	PTE	POM	P ET

4. Performance characteristics, typical applications

4.1 Performance characteristics

- ◆ KPK400 series peristaltic pumps can be equipped with DC brushed, DC brushless and stepper motors to meet the needs of different application scenarios.
- ◆ The pump tube uses imported BPT(B) with a wall thickness of 1.6mm, which is suitable for various specifications of pump tubes to meet different liquid transmission needs.
 - ◆ Easy to operate and can quickly replace the pump tube
 - ◆ Fashionable and beautiful appearance, simple structure and high cost performance
- ◆ The DC motor transmission mode is gear transmission, with a reduction ratio of 1: 8 and high reliability.

Add.: Block 4, No.79 Xiangjing Road, Songjiang District, Shanghai





File No.: CPBZ-KPK400-01

Version No.: A1

Effective Date: 2023-09-12 Model: KPK400

4.2 Typical applications







Water quality analyzer

Nutrient solution ratio

Aquarium water change

Product certification, intellectual property

CN307875349S

CN218844912U

RoHS certification

CE certification









- ◆ Hoses that are resistant to liquid media need to check chemical compatibility or conduct immersion experiments. Improper hose selection may cause the hose to be damaged quickly.
- ◆ The working environment of the product should not exceed 45°C, and the humidity should not exceed 70% (no condensation). Harsh working environment will cause premature damage to the product.
- ◆ Fluid leakage accidents due to hose rupture depend on the fluid medium and your specific application conditions
 - ◆ High overload may result in premature product damage
 - ◆ Due to the influence of parts fit tolerances, the mechanical noise generated during work varies.

Add.: Block 4, No.79 Xiangjing Road, Songjiang District, Shanghai





File No .: CPBZ-KPK400-01

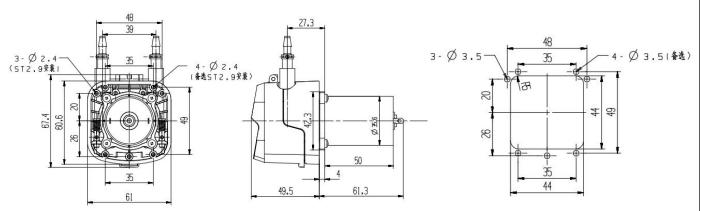
Version No.: A1

Name: Micro peristaltic pump | Model: KPK400 | Effective Date: 2023-09-12

B. Product Specifications

◆ KPK400 -SV/SW-3 DC brush product specifications

1. Product dimensions



2. Technical Parameters

Recommended installation opening dimensions

Project		Technica	l Parameters		
	Motor type	DC brus	hed motor		
	Flow range	≥260	ml/min		
	Noise	€	68dB		
Bas	Power	€	510W		
Sic p	Control method	Switch control			
ara	Weight	About 275 g			
Basic parameters	Rated voltage	12	V/24V		
ers	Pump tube life	B:	1000h		
	Motor life	8	300h		
	Reference noise	In a silent room with an ambient noise of 3 5 dB, the product is 5 0 cm away from the			
	value	noise tester , and the noise is less than 6 8 dB			
		Reference flow rate (unit: ml/min)			
Pu	Pump tube code	B40	B25		
_ 퍼 _무	Inner diameter x	Metric : 4.0mmx7.2mm	Metric : 4.8mmx8.0mm		
l tb	Outer diameter	Imperial system: 5/32in ×9/32in	Imperial: $3/16$ in $\times 5/16$ in		
Pump tube flow	Pump tube material	1	ВРТ		
×	12V/Current: 0.8A	≥ 260ml/min	≥ 360ml/min		
	24V/current: 0.4A	≥ 280ml /min	≥ 400ml/min		
		The above parameters are measured with pure water without pressure at room temperature of 20°C and standard atmospheric pressure. In fact, there will be certain			
Add	itional information	errors in flow rate due to different media, different outlet pressures, DC motor speed errors, etc. The data are for reference only. In addition, it can be customized			
		according to customer needs			

Add.: Block 4, No.79 Xiangjing Road, Songjiang District, Shanghai



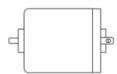


File No .: CPBZ-KPK400-01

Version No.: A1

Name: Micro peristaltic pump | Model: KPK400 | Effective Date: 2023-09-12

3. Motor control

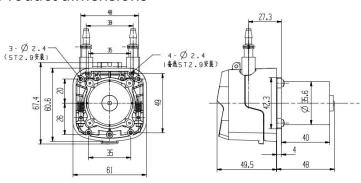


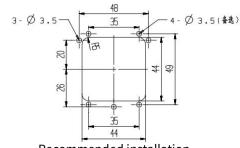


Note: According to the motor wiring diagram, the positive pole of the power supply is connected to positive and the negative pole is connected to negative.

◆ KPK400 -12B/24B-3 DC brushless product specifications

1. Product dimensions





2. Technical Parameters

Recommended installation
opening dimensions

Project		Technical Parameters			
	Motor type	В	Brushless DC motor		
	Flow range		≥260ml/min		
	Noise		≤68dB		
Basic	Power	10W			
Sic	control method	Switching co	ontrol/PWM speed regulation		
ara	Weight		About 275g		
parameters	Rated voltage		12V/24V		
ers	Pump tube life		B: 1000h		
	Motor life	2000h			
	Reference noise value	In a silent room with an ambient noise of 35dB, the product is 50cm away from the noise tester, and the noise is less than 68dB			
		Reference flow rate (unit: ml/min)			
밑	Pump tube code	B40	B25		
큥	Inner diameter x Outer	Metric : 4.0mmx7.2mm	Metric : 4.8mmx8.0mm		
ᄩ	diameter	Imperial system: 5/32in×9/32in	Imperial: 3/16 in ×5/16 in		
Pump tube flow	Pump tube material	ВРТ			
Ĭ	12V/Current: 0.8A	≥ 260ml/min	≥ 360ml/min		
	24V/current: 0.4A	≥ 280ml /min	≥ 400ml/min		
		The above parameters are measured with pure water without pressure at room			
		temperature of 20°C and standard atmospheric pressure. In fact, there will be certain			
/	Additional information	errors in flow rate due to different media, different outlet pressures, DC motor speed			
		errors, etc. The data are for reference only. In addition, it can be customized according to			
		customer needs			

Add.: Block 4, No.79 Xiangjing Road, Songjiang District, Shanghai





File No.: CPBZ-KPK400-01

Version No.: A1

Model: KPK400 Name: Micro peristaltic pump

Effective Date: 2023-09-12

Brushless motor wireless correspondence instructions:

1- Red wire: positive pole of power supply, black wire negative pole of power supply, white wire speed regulating wire, yellow wire signal feedback wire (measuring speed), green wire reversal wire (suspended for reverse rotation, connected to the negative pole of power supply for forward rotation)

2- Black wire: GND

3- Green line: F/R is connected to high level (3.0-5.0V) or suspended, the motor turns to C CW, connected to low level (0-0. 8V), the motor turns to CW

4- Yellow line: FG speed signal output port, 1puls/revolution, motor speed N=60*fFG

5- White line: voltage and PW M two speed controls:

1) Voltage speed regulation: floating or 0~0.5V motor stops, 0.6~4.5V speed regulation, 4.6~5V full speed

2) PWM speed regulation: (carrier frequency 10~30KHz, amplitude 5.0V) floating or 0~10% motor stop, 11%-94% speed regulation, 95%~100% full speed

6- Current limiting protection: Current limiting protection 2. 5 \pm 0.3A

7- Stalled rotor protection: The motor stops after 2 seconds of stalled rotor until VCC is reconnected and the motor starts.

8- Working temperature range: -30 °C ~65 °C

UL1332 Material: PTFE

9-FG-24AWG-yellow signal feedback (yellow)

10-Vcc-24AWG-red power supply positive pole (red)

11-SP-24AWG-white speed control port (white)

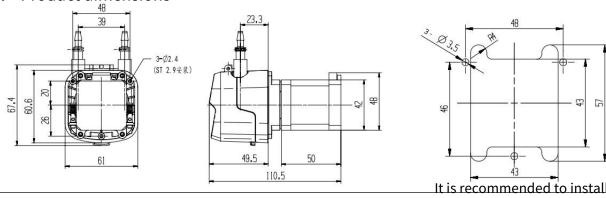
12-GND-24AWG-black power supply negative pole (black)

13-F/R-24AWG-green reversing port (green)



KPK400 - ST -3 Stepper Motor Product Specifications

Product dimensions 1.



Add.: Block 4, No.79 Xiangjing Road, Songjiang District, Shanghai

Tel.: 021-67742578 www.kamoer.com



43 57



File No.: CPBZ-KPK400-01

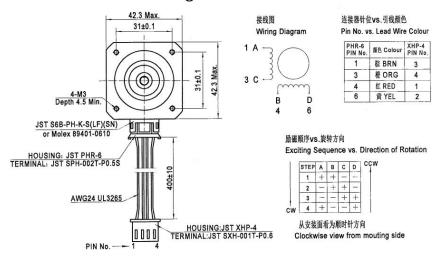
Version No.: A1

Name: Micro peristaltic pump | Model: KPK400 | Effective Date: 2023-09-12

2. Technical Parameters

Project		Technical Parameters		
	Motor type	Stepper motor		
	Flow range	0.01 ml/min-550 ml/min		
	Noise	≤60dB		
Bas	Power	24W		
Basic parameters	Control method	PWM/analog voltage speed regulation		
ara	Weight	About 520 g		
met	Rated voltage		24V	
ers	Pump tube life	B: 1000h		
	Motor life		6000h	
	D. C	with an ambient noise of 35dB, the product is 50cm away from the noise tester, and the		
Reference noise value noise is less than 6		s less than 60dB		
R		Reference flow rate (uni	Reference flow rate (unit: ml/min)	
Pu	Pump tube code	B40	B25	
ᄬ	Inner diameter ×	Metric : 4.0mmx7.2mm	Metric : 4.8mmx8.0mm	
tub	outer diameter	Imperial system: 5/32in×9/32in	Imperial: 3/16 in ×5/16 in	
Pump tube flow	Pump tube material		ВРТ	
×	m l / min	300ml/min	410ml/min	
	40 0 rpm	3001117111111	410111/111111	
Additional information		temperature of 20°C and standard atmerrors in flow rate due to different me errors, etc. The data are for reference of When working at high speed, the produced in the produce	red with pure water without pressure at room nospheric pressure. In fact, there will be certain dia, different outlet pressures, DC motor speed only. The buckle shell adopts a spring structure. duct will make a ticking sound. The sound will n. In addition, it can be customized according to	

3. Motor parameters and wire color diagram



PhaseResistanceInductanceCurrentHolding torqueInsulation level2 $3.1 \pm 10\%Ω$ $4.9 \pm 20\%mH$ 1.2A0.54NmB

Add.: Block 4, No.79 Xiangjing Road, Songjiang District, Shanghai





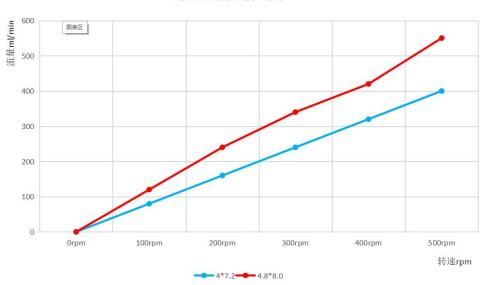
File No.: CPBZ-KPK400-01

Version No.: A1

Model: KPK400 **Effective Date:** 2023-09-12

4. Flow curve





C、Adapter Hose

Pump tube material	Characteristic	Standards compliant	Tube number
BPT tube (B)	Resistant to common chemicals, acid and		
Pharmout BRY MRX TENS.23	alkali, and oxidation resistant, with a	RoHS FDA	40 #, 25 #
	lifespan of more than 1,000 hours		

D. Optional Accessories

Name	Specifications and models		Function introduction
Straight connector	5/3 2		Can be connected to an external 4.0 mmx7.2 mm hose
Straight connector	3/16		Can be connected to an external 4.8 mmx8.0 mm hose
Peristaltic pump stepper driver	MODBUS - RTU		It can realize speed regulation by built-in or external potentiometer, it can realize MODBUS RS485 communication and 0-10V analog speed regulation, and realize two start and stop modes of electric and trigger, with a maximum subdivision of 32, and the drive current can be set (0.7A, 1.2A, 1.7A, 2.2A, 2.7A, 2.9A, 3.2A, 4.0A)

Add.: Block 4, No.79 Xiangjing Road, Songjiang District, Shanghai

